## Etude à la Steve Reich

Rotation no 3 by Eric Sammut and Mexican Dance no 1 by Gordon Stout both contains nice technical challenges. In those pieces your left hand will open and close the grip - mallet no 2 will stay over the same bar while mallet no 1 will move.

This etude will focus on opening and closing the grip in your left hand and also an attempt to write in the style of Steve Reich. 1

Let mallet no 4 be on the C through the whole exercise – open and close the grip by moving mallet no 3.

#### Right hand




Let mallet no 1 be on the C through the whole exercise – open and close the grip by moving mallet no 2.


### Left hand



Let mallet no 4 be on the C through the whole exercise – open and close the grip by moving mallet no 3.



Let mallet no 1 be on the C through the whole exercise – open and close the grip by moving mallet no 2.



Try to keep your hand steady while you "open and close" the grip – don't move your hand to the bars, let your fingers and mallets work.




4 Now play the "Etude à la Steve Reich"

## "Etude à la Steve Reich" impossible exercise

# 5

Open and close your grip – don't move your hand to the bars, let your fingers and mallets work.





## Etude à la Steve Reich

for marimba


Daniel Berg











DIMINUENDO POCO A POCO AL NIENTE